



Unique Needs, Exact Solutions.



800.558.0607 www.hatcocorp.com



There's no need to choose between aesthetics and function when it comes to equipping your location with Hatco Decorative Lamps. You'll find these trendy display lights are designed to serve you two different ways: To hold food warm in serving areas, or to stylishly complement your décor in lighting applications. One cost-effective product, two flexible functions. The choice is yours.

DESIGNER COLORS









Black

Gray Granite

Antique Copper

Printed colors are a representation and may not exactly match our *Designer*, Gloss, and Polished colors.

GLOSS FINISHES



Warm Red

Navy Blue



Hunter Green





Smooth White





Clear Brushed Metal Finish*

Radiant Red*

(Lamp shade only) (Lamp shade only) (Lamp shade only)

PLATED FINISHES











*Special processing and extended lead times required.





Antique Bronze³



Now you can develop your own Hatco Decorative Lamp solutions with our online lamp configurator.

Visit www.hatcocorp.com and click on "Build a Lamp" to get started.



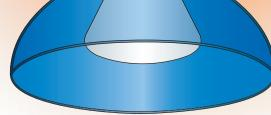
Various cord lengths available, starting at 17" (432 mm) to desired length; Rigid Stem Mounts range from 17" to 71" (432-1803 mm). Toggle Switch available on stem, canopy, · or remote locations. 60W clear coated (Luminaire only), uncoated or coated, clear or red, -250W (DL models) or 375W (DLH models).

Black cord standard, optional in white or rigid stem (in unit color except for Radiant Red, Brilliant Blue and Clear Brushed Metal Finish).

Eight Mounting Arrangements.

> **High Temperature** Ceramic Socket.

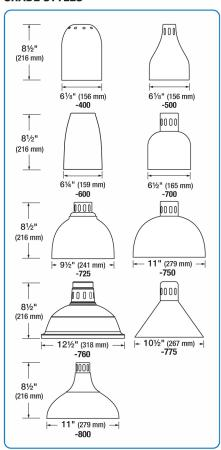
Lamp Shades available in nine styles and seven Designer colors, seven Gloss finishes and six Plated finishes.



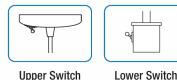
Unique Needs, Exact Solutions.



SHADE STYLES



SWITCH LOCATIONS

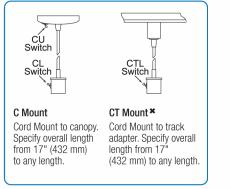


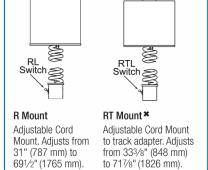


Remote Switch (Accommodates 16 amps)

- U Upper ▼~
- L Lower ■▼
- R Remote+
- N None (supplied by installer)
- ▼ Not available on high watt models.
- Not available on track mounts or R mounting style.
- Not available on A mounting style.
- Up to seven 250W lamps, or five 375W lamps maximum per remote switch.

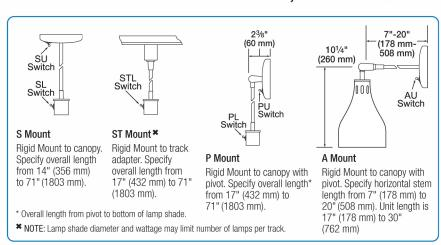
MOUNTING STYLES





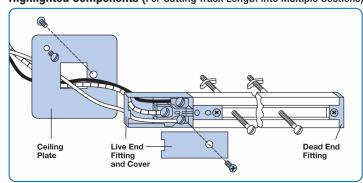
Cord Mounted

Adjustable Cord Mounted



Rigid Stem Mounted (Knock down shipping on S and P units)

TRACK INSTALLATION AND MODIFICATION KIT - Highlighted Components (For Cutting Track Length into Multiple Sections)



"Customerize" Your Hatco Decorative Lamps Even Further:

- Luminaire option for lighting only applications. 200W bulb maximum (not included).
- High-watt models available when extra heat is needed 50% more wattage than the competition!
- Mix and match nine lampshade styles with any of eight mounting options.
- Bulb choices: 60W clear coated (Luminaire only), uncoated or coated, clear or red, 250W (DL models) or 375W (DLH models).

NOTE: Decorative Lamps and Luminaires are non-returnable.

Unique Needs, Exact Solutions.

At Hatco we look, listen, and bring our full experience to your operation. "Customerization" is our brand promise...providing you with foodservice innovations that build your profits. That's Hatco, and that's always good for business. Contact us today for all of your foodservice equipment needs.